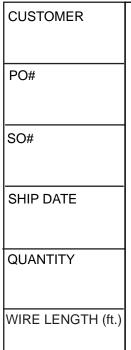
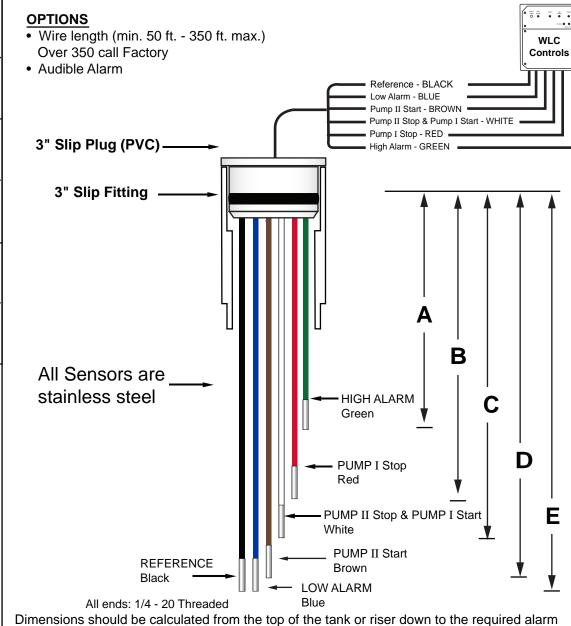


SENSOR APPROVAL SHEET



Waterline Controls
P.O. Box 12544
Scottsdale, Arizona 85260
Toll Free: 888-905-1892
info@waterlinecontrols.com
www.waterlinecontrols.com



level(s) in inches. Be sure to take into account any riser pipes or manway risers.

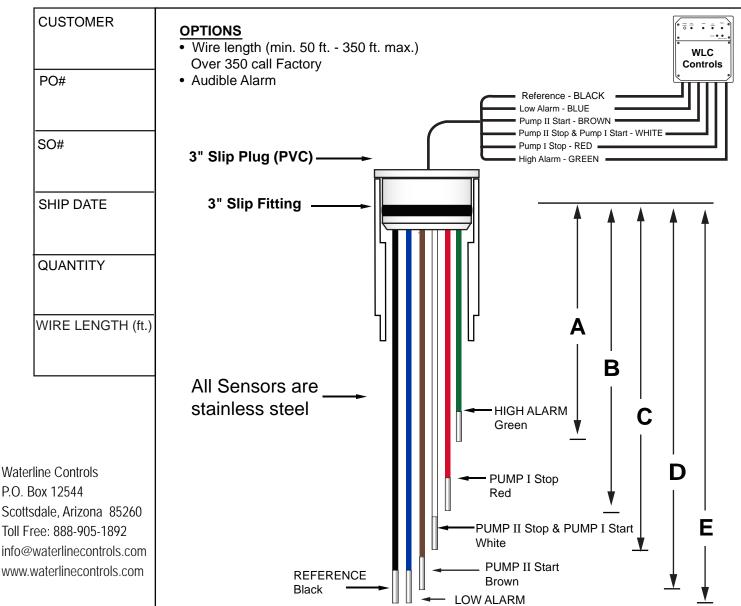
SENSOR		STANDARD LENGTHS		
Green	High Alarm	Α	10 3/8"	
Red	Pump I Stop	В	14"	
White	Pump II Stop & Pump I Start	С	15 1/2"	
Brown	Pump II Start	D	16 3/8"	
Blue	Low Alarm	Ε	17"	
Black	Same length as longest rod			

Name:
Company:
Signature:
Date:



SUBMITTAL WLC 6880 Custom Sensor Lengths

SENSOR APPROVAL SHEET



All ends: 1/4 - 20 Threaded

SENSOR		LENGTHS	
Green	High Alarm	Α	
Red	Pump I Stop	В	
White	Pump II Stop & Pump I Start	С	
Brown	Pump II Start	D	
Blue	Low Alarm	Е	
Black	Same length as longest rod		

Name:	
Company:	
Signature:	
Date:	

Blue

Dimensions should be calculated from the top of the tank or riser down to the required alarm

level(s) in inches. Be sure to take into account any riser pipes or manway risers.